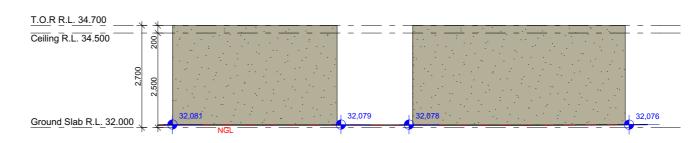
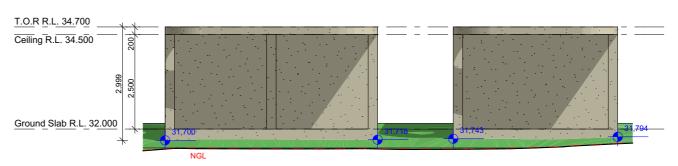


CONCRETE ROOF 16.88 m<sup>2</sup> West Elevation 60 CONCRETE ROOF 22.26 m<sup>2</sup>

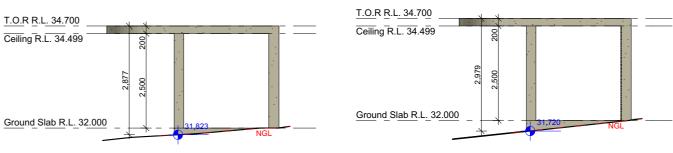
East Elevation 60 V



## Cabana North Elevation

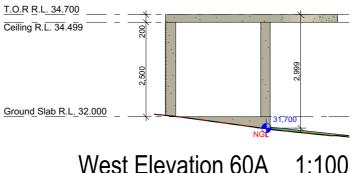


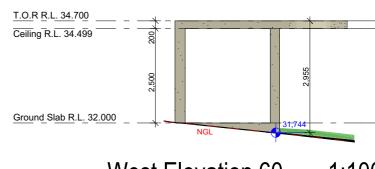
## Cabana South Elevation



Cabana Roof Plan1:100

East Elevation 60 1:100 East Elevation 60A 1:100





West Elevation 60 1:100

**LEGEND** SINK REDUCED LEVEL

STOVE/OVEN COOKTOP SMOKE ALARM WASHING MACHINE DRYER FRIDGE

DW DISHWASHER

(DP) DOWNPIPE

T.O.R TOP OF ROOF

T.O.P TOP OF PARAPET B.I.R BUILD IN ROBE

W.I.R WALK IN ROBE

WATER FLOW DIRECTION X° ROOF PITCH

(FW) FLOOR WASTE

L'C LINEN CUPBOARD

P.O.S PRIVATE OPEN SPACE

LP LIGHT POLE

CHECK ALL DIMENSIONS ON THE JOB PRIOR TO COMMENCEMENT OF KITCHEN DRAWINGS OR FABRICATION. ANY DISCREPENCIES TO BE REFERED THE ARCHITECT/ENGINEER/ DESIGNER PRIOR TO

WITH AS3786, ALARMS TO BE POSITIONED ON THE CEILING AND SET BACK A MINIMUM DISTANCE 300mm FROM ANY WALL.

CONCEALED METAL FASTENED SHEET TO BE USED FO

REVISION	NAME	DATE
REVISION A - CONCEPT	K.N	14/03/24
REVISION B - FINALISED PLANS	K.N	17/03/24
REVISION C - CONCEPT	K.N	18/03/24
REVISION D - FINALISED PLANS	K.N	21/03/24



BUILDING DESIGNERS

MICK

Project Name DUAL OCCUPANCY

60 VALLEY RD, PADSTOW

- Cabana Plans and Sections

J0360

05

West Elevation 60A